# **RESEARCH ARTICLE**

Affective and cognitive components of students' attitudes towards communication learning - validation of the Communication Skills Attitude Scale in a cohort of polish medical students

Piotr Przymuszała<sup>1\*</sup> Magdalena Cerbin-Koczorowska<sup>1</sup>, Patrycja Marciniak-Stępak<sup>2</sup>, Łucja Zielińska-Tomczak<sup>1</sup>, Martyna Piszczek<sup>3</sup>, Jan Jasiński<sup>3</sup> and Ryszard Marciniak<sup>1</sup>

# Abstract

Background: The Communication Skills Attitude Scale (CSAS) is a recognized tool for assessment of attitudes towards communication learning. In the original version, it consists of 26 items divided on theoretical assumptions into two subscales: Positive and Negative Attitudes Scales. However, the evidence for its structure seems unsatisfactory, and a simple division into positive and negative attitudes may be insufficient to describe attitudes of medical students towards communication learning. Moreover, the existing evidence of the test-retest reliability of the CSAS seems limited. Consequently, this study aimed to provide more evidence on its psychometric properties while validating the CSAS guestionnaire in a cohort of Polish medical students.

Methods: The CSAS was translated, adapted into Polish, and validated in a cohort of 389 Polish medical students. Statistical analysis involved, among others, parallel analysis to determine the number of factors, confirmatory factor analysis to compare the proposed model with theory-based ones, and test-retest reliability analysis.

**Results:** Conducted analysis revealed that in the examined population, the CSAS should rather consist of four than two subscales. Proposed four subscales addressed perceived outcomes of communication learning, positive and negative attitudes towards it (affective components), and factors motivating students to learn communication (a cognitive component of attitudes). Results of test-retest reliability were satisfactory for individual items and subscales.

(Continued on next page)

\* Correspondence: pprzymuszala@ump.edu.pl

BMC

<sup>1</sup>Chair and Department of Medical Education, Poznan University of Medical Sciences, 7 Rokietnicka St, 60-806 Poznan, Poland

Full list of author information is available at the end of the article



which permits use, sharing, adaptation, distribution and reproduction in any medium or format, as long as you give

© The Author(s), 2021 Open Access This article is licensed under a Creative Commons Attribution 4.0 International License.





## (Continued from previous page)

**Conclusions:** This study presented a valid and reliable version of the Communication Skills Attitude Scale for Polish medical students and confirmed previous assumptions that CSAS may also be appropriate for assessment of affective and cognitive components of attitudes. Future research should, based on Ajzen's Theory of Planned Behavior, make attempts to develop a tool assessing not only attitudes but also subjective norms and perceived behavioral control.

**Keywords:** Communication skills attitude scale, CSAS, Medical students, Affective components of attitudes, Cognitive components of attitudes

## Background

Good communication skills of physicians have been linked to increased patients' satisfaction, reduced numbers of malpractice suits, and better outcomes of the therapeutic process [1-5]. They have become one of the vital skills of contemporary doctors [2-4, 6], and many medical schools and universities have incorporated their teaching into medical curricula [7]. Meanwhile, students' attitudes towards the topic seem to play an important role in the educational process. Medical students, as adult learners, need to know why they should learn communication skills and be internally motivated to do so [8, 9]. Consequently, communication skills training should involve not only the transfer of theory and skills but also shaping students' beliefs and attitudes to increase the likelihood of them using acquired skills in their future practice. According to Ajzen's Theory of Planned Behavior, undertaking given activity (behavior) is a direct result of an intention that is influenced by attitudes towards the behavior, among others [10].

The Communication Skills Attitude Scale (CSAS) is a recognized tool for assessment of attitudes towards communication skills learning. It was developed by Rees et al. [11] in the United Kingdom in 2002 and consists of 26 items scored from 1 (strongly disagree) to 5 (strongly agree). Based on theoretical assumptions, items were divided into two 13-item subscales - Positive Attitudes Scale (PAS) and Negative Attitudes Scale (NAS). The CSAS has already been a subject of several validation studies in different countries, but their results are inconsistent. While researchers from Turkey, Spain, Germany and Malaysia replicated the two-factor solution [12–15], those from Norway, Iran and Korea presented three-factorial [16], four-factorial [17] and five-factorial [18] solutions, respectively. Moreover, even in case of studies confirming the two-factor model, some items landed on opposite subscales than in the original version. A detailed summary of the results of the CSAS validation studies conducted on medical students is presented in Table 1. Authors of the papers mentioned above provided different explanations of potential reasons that may have driven the observed differences. The majority of them pointed to the existence of cultural differences, but they did not elaborate on what they may be. Only Ahn et al. [18] (authors from Korea) gave some examples, for instance developmental stage of communication teaching and learning, Korean students' low motivation and skepticism of learning communication skills in medical schools, or teaching methods used. Also language differences are often mentioned along with the translation procedure, which even correctly conducted, can change the way respondents understand items. Even slightest changes in wording may affect respondents' understanding of items, especially when the original scale uses phrases or idioms that cannot be directly translated into the target language. Not without the significance are also the statistical procedures performed. Interestingly, initial factor analysis based on Kaiser criterion (eigenvalues greater than 1) revealed many potential variants of initial solutions in the aforementioned papers: five-factorial [16], six-factorial [11-13, 18], sevenfactorial [14] and eight-factorial [15]. However, apart from one research team [15], authors did not determine the number of factors to keep, for instance, using highly recommended Horn's parallel analysis [19, 20]. Instead, their decisions were mostly based on less accurate methods, like Kaiser criterion, analysis of the scree plot, or theoretical assumptions provided by Rees et al. [11]. Similarly, only a few researchers decided to assess the goodness of fit of their models using the confirmatory factor analysis [14, 17]. Evidence for the test-retest reliability also seems limited as the retesting procedures conducted so far involved small numbers of respondents, namely 20 and 39 [11, 17].

To the best knowledge of authors, there are no validated instruments in Polish assessing attitudes of medstudents ical towards communication learning. Meanwhile, due to the complexity of reasons mentioned above, their factorial structure may be different than in other studies. Apart from language differences and statistical analysis methods, it may also be influenced by the shape of the Polish medical education and healthcare system. From our experience based both on unpublished observations of students during communication classes and conducted surveys, most of our students have positive opinions on communication training. However, its

Table 1 Comparison of CS,	Table 1 Comparison of CSAS validation studies on medical students			
Authors, Year	Country, language, sample details	Factorial structure (items), Cronbach's $\alpha$	Items eliminated	CFA
Rees et al. [11], 2002	The United Kingdom, English, 490 1st and 2nd year medical students	1. PAS (4, 5, 7, 9, 10, 12, 14, 16, 18, 21, 22, 23, 25), α= 0.873 2. NAS (1, 2, 3, 6, 8, 11, 13, 15, 17, 19, 20, 24, 26), α= 0.805	1	ON
Anvik et al. [16], 2007	Norway, Norwegian, 1833 medical students	<ol> <li>Learning (2, 6, 7, 8, 10, 11, 12, 13, 18, 21, 24, 25, 26) α = 0.861</li> <li>Importance (1, 3, 4, 19, 22) α = 0.532</li> <li>Respecting (5, 9, 14,16), α = 0.775</li> </ol>	4 items (15, 17, 20, 23)	0 N
Harlak et al. [12], 2008	Turkey, Turkish, 179 1st-5th year medical students	1. PAS (1, 4, 5, 7, 8, 9, 10, 12, 13, 14, 16, 18, 21, 23, 25), α = 0.920 2. NAS (2, 3, 6, 11, 15, 17, 19, 20, 22, 24, 26), α = 0.710	I	ON
Ahn et al. [18], 2009	Korea, Korean, 325 2nd year pre-medical and 3rd year medical students	1. Facilitating interpersonal skills (4, 5, 9, 10, 14, 16), $\alpha = 0.752$ 2. Importance within a medical context (2, 19, 21, 26), $\alpha = 0.744$ 3. Motivation (8, 11, 23, 24), $\alpha = 0.680$ 4. Assessment (3, 22), $\alpha = 0.446$ 5. Overconfidence (13,20), $\alpha = 0.496$	8 items (1, 6, 7, 12, 15, 17, 18, 25)	ON
Molinuevo and Torrubia [13], 2011	Spain, Catalan, 569 1st year nursing students and 1st and 2nd year medicine students	1. PAS (1, 4, 5, 7, 9, 10, 12, 14, 16, 18, 21, 23, 25) α=0.830 2. NAS (2, 3, 6, 8, 11, 15, 17, 20, 22, 24), α=0.640	3 items (13, 19, 26)	ON
Busch et al. [14], 2015	Germany, German, 529 1st, 2nd and 4th year medical students	1. PAS (4, 5, 9, 10, 14, 16, 23), α=? <sup>a</sup> 2. NAS (2, 6, 7, 11, 12, 15, 17, 19, 21, 24, 25, 26), α=? <sup>a</sup>	7 items (1, 3, 8, 13, 18, 20, 22)	YES
Baharudin et al. [15], 2017	Malaysia, English, 171 1st year medical students	1. PAS (4, 5, 7, 9, 10, 12, 14, 16, 18, 19, 21, 23, 25, 26), α = 0.862 2. NAS (2, 3, 6, 8, 17, 20, 22, 24), α = 0.565	4 items (1, 11, 13, 15)	ON
Yakhforoshha et al. [17], 2018	Iran, Persian, 410 medical students from different levels of training	1. Important in medical context (1, 4, 5, 9, 10, 14, 16, 19, 21, 23, 25), a = 0.86 2. Excuse (2, 6, 8, 15, 18, 26), a = 0.75 3. Learning (7, 12, 13, 17, 24), a = 0.65 4. Overconfidence (3, 20, 22), a = 0.62	1 item (11)	YES

 $^{\mbox{\tiny a}}$  values are missing due to probable error in the given article

importance does not seem to be emphasized as strongly in the medical curriculum as in some other countries. At most Polish medical schools, communication skills and interpersonal competences are not formally assessed. Moreover, they are not taken into account during the medical school application process. For all those reasons, some students may lack motivation for communication training and not see it as equally important as clinical topics, for instance.

Taking all of the above into consideration, we decided to fill these gaps in the literature and provide more evidence for the CSAS validity and reliability. Additionally, given the lack of validated instruments in Polish assessing attitudes of medical students towards communication learning and the potential differences described above, this study presents the development and validation of the Communication Skills Attitude Scale in a cohort of Polish medical students.

# Methods

## Communication training in polish medical curriculum

In Poland, medical studies are regulated by the Ministry of Science and Higher Education, which describes organizational aspects and intended learning outcomes. Universities are left with autonomy to decide on the details, for instance, the year of study when given topic will be realized or the number of hours dedicated to it, but from our observations the situation seems comparable between different medical schools. At Poznan University of Medical Sciences the number of hours dedicated to communication training is gradually rising, however it still seems low in comparison with other courses. For students described in this study (recruited in the academic year 2019/2020), professionalism and communication training is divided between consecutive study years with 10 h in the first year ('Introduction to professionalism'), 10 h in the second year ('Professionalism in the workplace'), 15 h in the third year ('The art of communication with the patient'), 15 h in the fourth year ('Patient's perspective'), 10 h in the fifth year ('Communication in the therapeutic team'), and 15 h in the sixth year ('Difficult conversations with patients'). These classes are taught by both physicians and psychologists, and of the 75 h planned in total, 21 h are conducted as lectures, 17 as seminars, and 37 as practical courses with medical simulation and simulated patients. Additionally, in the second year students have a 30-h course on the clinical psychology. It should be also noted that the students described in the study are the first year whose communication competences will be formally assessed as an exam in the third and the sixth year of studies.

# Procedure

For the purpose of this study, a Polish version of the CSAS was developed based on the original English version by Rees et al. [11]. Before the study, the consent of Professor Charlotte Rees was obtained to translate and validate the CSAS on a sample of Polish medical students. The original English version was translated into Polish by two independent translators who then compared their translations and agreed on a final joint version. This joint version was later subjected to a review by a panel of three experts in medical education and communication skills training who compared it with the original version and proposed small corrections to make it better fit Polish conditions. For example, in item 3 Polish equivalent of the untranslatable phrase "fail their medical degree" was changed from one meaning "fail to obtain their medical diploma" to "fail to graduate from medical studies." This version of the CSAS was subsequently back-translated to English by another two independent translators who had not seen the original version before and did not participate in any of the steps above. Finally, both forward and backward translations were once again reviewed by the experts, until consensus over the final version of Polish CSAS was reached. The final version of the Polish CSAS developed for the purpose of this study is presented in the Additional file 1.

Questionnaires additionally contained basic demographic questions (gender, age, and year of study).

As the recommended sample size should be at least 300 respondents [21], all 440 first-year medical students (academic year 2019/2020) of Poznan University of Medical Sciences were invited to participate in the study. Questionnaires (in the form of two identical copies stapled together and consecutively numbered on each page) were distributed before a lecture. Prior to that, the procedure was thoroughly explained to students. They were asked to complete only one copy immediately and return it to the researcher (400 students immediately returned the first copy and 389 of them were completed satisfactorily). Students were also instructed, which was explicitly emphasized twice, to complete the second copy after three to 4 weeks and then return it to the researcher (71 students returned the second copy of the questionnaire after that time). Students were also given the opportunity to ask questions on the procedure in case something was unclear. They were assured that participation in the study was voluntary and that by returning the questionnaire, they agree to take part in it. They were also assured that all data would be obtained and processed anonymously. It should also be emphasized that in order not to put any pressure on students, the lecture was not held by the researcher distributing the questionnaires. Given that the study was not a medical experiment and did not involve patients, the

Institutional Bioethical Committee decided that ethical approval was not necessary under the Polish legal system (Case number: KB nr 946/19).

## Statistical analysis

Data were analyzed using IBM SPSS (version 27.0) and IBM SPSS AMOS (version 26.0). The psychometric properties of the proposed Polish version of the CSAS were evaluated with statistical tests, as listed below.

Construct validity was determined with exploratory factor analysis. Different variants of this analysis are available, and the literature is not consistent on the best options in terms of extraction methods (principal component analysis, principal axis factoring, maximum likelihood) and rotation methods (orthogonal or oblique). However, the aforementioned methods tend to give resembling results [22]. In this study, principal component analysis with direct oblimin was used, as in the majority of other CSAS validation research papers [12, 15-18]. Adequacy of the sample size was examined with the Keiser-Meyer-Olkin (KMO) Measure of Sampling Adequacy and Bartlett's test of sphericity. The KMO Measure of Sampling Adequacy should be above 0.50, and Bartlett's test of sphericity should be significant with pvalue < 0.05 to consider the sample size adequate. The number of factors to retain was determined with Horn's parallel analysis. Items were included in their respective factors when they loaded at > 0.40 on one factor and at least 0.10 lower on all remaining factors [16]. Items making negative statements about learning communication skills were reversed before the analysis.

The obtained factorial structure was subsequently tested using the confirmatory factor analysis with following fit indices: the minimum discrepancy divided by its degrees of freedom (CMIN/DF), the goodness of fit index (GFI), the adjusted goodness of fit index (AGFI), the normed fit index (NFI), the incremental fit index (IFI), the Tucker-Lewis Index (TLI), the comparative fit index (CFI), the root mean square error of approximation (RMSEA), the Akaike Information Criterion (AIC) and the Bayesian Information Criterion (BIC).

Internal consistency was determined using the Cronbach alpha coefficient with values of alpha > 0.70 considered as acceptable.

Correlation analysis was performed with Spearman's correlation coefficient between proposed CSAS factors and the total CSAS score.

Due to the lack of other Polish measurement tools related to communication skills learning, assessment of convergent and discriminant validity was not possible.

Test-retest reliability of answers given with an interval of three to 4 weeks was assessed for individual items using weighted kappa coefficients and for subscales with intraclass correlation coefficients (ICC).

# Results

## Demographic characteristic of participants

Out of 440 medical students invited to participate in the study, 400 returned the first copies of questionnaires (90.91% response rate), and 389 (88.41%) of them were completed satisfactorily (contained no missing data in any of CSAS items). Among the respondents who completed the questionnaire satisfactorily, 234 (60.15%) were female, 142 (36.50%) male, and 13 (3.34%) did not disclose their gender. The age of respondents ranged from 18 to 28 (mean = 19.74; median = 19; mode = 19; interquartile range = 19–20).

## Factor structure and internal consistency

The Kaiser-Meyer-Olkin measure of sampling adequacy was 0.873, and Bartlett's test of sphericity presented a significant *p*-value of < 0.001, both indicating that sample size is adequate, and further analysis could be conducted. The initial factor analysis revealed seven factors with eigenvalues greater than 1, accounting for 56.048% of the variance in data (Table 2).

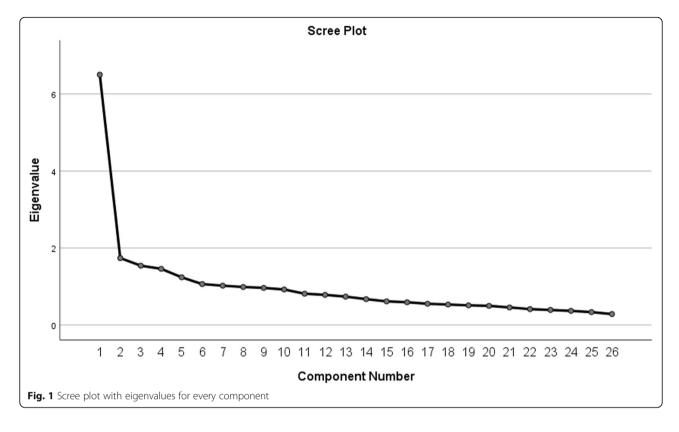
Analysis of the scree plot (Fig. 1) revealed that the slope leveled off twice, suggesting either two or four factors to retain. Given the subjectivity and criticism of the scree test, Horn's parallel analysis was performed to specify the number of factors (Fig. 2) [19]. Four factors had eigenvalues greater than mean eigenvalues generated from random data matrices. As a result, they were retained, and the exploratory factor analysis procedure was repeated with the number of factors fixed to four.

Given a strong theoretical basis for the division of the CSAS into two subscales provided by Rees et al. [11], we also attempted to replicate the two-factor solution as proposed by them in another exploratory factor analysis. Detailed results of factor loadings on the pattern matrix after fixing the number of factors to either four or two are presented in Table 3.

As can be observed in Table 3, in the case of the fourfactor solution, five items loaded on Factor 1 and all of them were making positive statements about learning communication skills (items 5, 9, 10, 14, 16). Since they

Table 2 Factors	with eigenvalue	es greater than 1

Component	Initial Eigenvalues					
	Total % of Variance		Cumulative %			
1	6.503	25.011	25.011			
2	1.740	6.694	31.705			
3	1.542	5.931	37.635			
4	1.461	5.620	43.255			
5	1.240	4.768	48.023			
6	1.064	4.093	52.116			
7	1.022	3.931	56.048			



all describe outcomes that students expect to gain from learning communication skills, we named this factor "Perceived outcomes."

Six items loaded on Factor 2. Four of them were making positive statements about learning communication skills (items 4, 7, 12, 18), and two of them were making negative statements (items 6 and 22). Since most items involved positive attitudes towards communication skills learning and previously reversed items making negative statements, this factor was named "Positive Attitudes Towards Communication Learning (CL)."

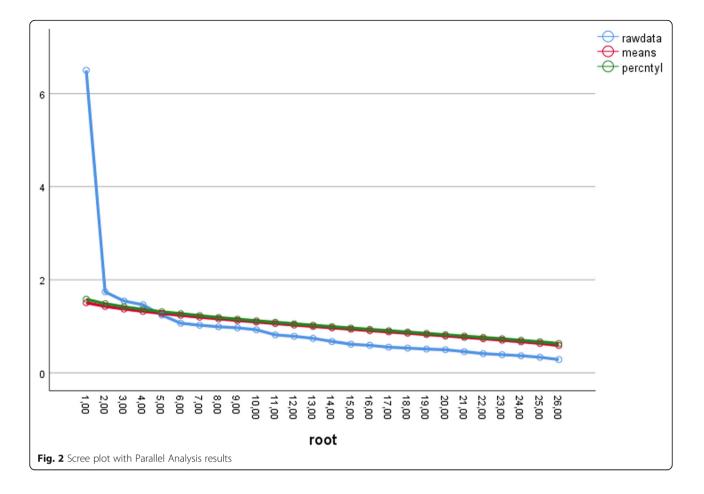
Five items loaded on Factor 3. One of them was making a positive statement about learning communication skills (item 25), and four were making negative statements (items 11, 13, 17, and 26). Since the majority of items denoted negative attitudes and prejudices towards communication skills learning, this factor was named "Negative Attitudes Towards Communication Learning (CL)."

Three items loaded on Factor 4. One was making a positive statement about learning communication skills (item 1), and two were making negative statements (items 3 and 19). Since they describe things that motivate (or demotivate) students to pursue communication skills learning, this factor was named "Motivation."

Items included in each factor and their wording are presented in Table 4.

In the case of the two-factor solution, obtained factor loadings did not correspond satisfactorily with the proposed PAS and NAS subscales structure, and their naming was problematic. Ten items loaded on Factor 1. Eight of them were making positive statements about learning communication skills (items 1, 5, 9, 10, 14, 16, 23, 25), and two were previously reversed items with negative statements (2 and 26). Eight items loaded on Factor 2. Four of them were making positive statements about learning communication skills (items 4, 7, 12, 18), and four were previously reversed items with negative statements (6, 19, 22, and 24). In so far as the first subscale can be roughly perceived as corresponding with the original PAS counterpart, the second subscale containing equal numbers of positive and negative statements cannot really be considered as the counterpart of NAS.

Confirmatory factor analysis (CFA) was conducted to compare the four-factor solution obtained during exploratory factor analysis with the aforementioned twofactor solution and the original model with division into PAS and NAS as proposed by Rees et al. [11]. Results obtained indicated poorer fit of both two-factor models, confirming that the four-factor model would be more appropriate (Fig. 3). Detailed results of the confirmatory analysis of all three variants of the CSAS are presented in Table 5.



# Internal consistency

The Cronbach's alpha values of individual subscales were as follows: 1 - Perceived outcomes ( $\alpha = 0.758$ ); 2 - Positive Attitudes Towards CL ( $\alpha = 0.743$ ); 3 - Negative Attitudes Towards CL ( $\alpha = 0.557$ ) and 4 - Motivation ( $\alpha = 0.535$ ) (Table 4). Since the Cronbach's alpha values of the subscales 3 and 4 are lower than the acceptable value, we recommend caution when using them alone. However, in our opinion, they are still worthy of inclusion given the number of items in them and the observation that Cronbach's alpha tends to depend on the number of items in a subscale [23]. The Cronbach's alpha value of the total CSAS scale (including all 26 items) was equal to 0.853.

## **Correlation analysis**

All proposed CSAS subscales correlate significantly with the total CSAS score (Spearman's correlation coefficient between 0.564 and 0.812), and to a lesser extent, with each other (Spearman's correlation coefficient between 0.201 and 0.416) (Table 6). It can also be noted that correlations between subscales "Negative Attitudes Towards CL" and "Motivation" and other subscales are weaker.

## **Test-retest reliability**

Seventy-one students (45 females and 26 males) completed the second questionnaire and no items were missing. Unfortunately, we were not able to reach the desired "excellent" threshold of at least 100 respondents for the second questionnaire, but the sample size between 50 and 99 is still considered as "good" [24]. Levels of agreement indicated by weighted kappa coefficients were substantial or moderate in case of most items (22; 84.62%) which denotes satisfactory test-retest reliability (Table 7). The test-retest analysis measured by intraclass correlation coefficients for individual subscales were as follows: Factor 1 - Perceived outcomes - ICC = 0.876 (95% CI 0.802–0.923, p < 0.001); Factor 2 - Positive Attitudes Towards CL -ICC = 0.868 (95% CI 0.788-0.918, p < 0.001); Factor 3 -Negative Attitudes Towards CL - ICC = 0.858 (95% CI 0.772-0.911, p < 0.001); Factor 4 - Motivation - ICC = 0.801 (95% CI 0.681–0.876, *p* < 0.001).

# Discussion

The presented study offers some more evidence for the validity and reliability of the Communication Skills Attitude Scale (CSAS). Although the two-factor model of the CSAS was supported by many studies [12–15],

	Descriptive	statistics	Factor loadings on the pattern matrix					
	Mean	SD	of the four factors		of the two factors			
			1	2	3	4	1	2
ltem 5	4.36	0.724	0.738	0.059	0.043	0.026	0.719	0.002
ltem9	4.29	0.746	0.584	-0.032	0.298	-0.027	0.697	- 0.063
ltem10	4.37	0.686	0.665	-0.160	0.236	0.194	0.820	-0.140
ltem14	4.16	0.732	0.761	0.148	-0.108	-0.084	0.624	0.040
ltem16	3.87	0.911	0.603	0.085	-0.259	0.093	0.456	0.029
ltem 4	3.30	1.117	-0.044	0.554	-0.104	0.359	-0.079	0.675
ltem 6ª	3.64	1.000	0.000	0.562	0.255	0.025	0.051	0.614
ltem 7	3.62	0.954	0.131	0.670	0.116	-0.066	0.067	0.667
ltem12	3.20	0.838	0.158	0.670	-0.054	-0.074	0.007	0.642
ltem18	3.12	1.057	0.140	0.619	0.032	0.010	0.062	0.628
ltem22ª	2.63	1.098	-0.244	0.591	-0.064	0.175	-0.302	0.678
ltem11 <sup>a</sup>	3.49	0.801	0.014	0.235	0.467	-0.056	0.195	0.275
ltem13ª	3.52	0.775	0.000	-0.039	0.572	-0.129	0.253	-0.016
ltem17ª	3.63	0.972	-0.080	-0.111	0.566	0.023	0.225	-0.034
ltem25	4.31	0.730	0.211	0.203	0.442	0.303	0.468	0.335
ltem26ª	4.16	0.803	0.296	0.049	0.455	0.157	0.538	0.124
ltem1	4.45	0.711	0.260	-0.097	0.053	0.616	0.449	0.077
ltem3ª	3.17	1.100	0.076	-0.002	-0.155	0.559	0.143	0.151
ltem19ª	3.80	1.037	-0.033	0.275	-0.017	0.681	0.100	0.499
ltem2ª	4.58	0.644	0.243	0.127	0.320	0.282	0.444	0.233
ltem8ª	2.91	1.053	0.333	0.372	-0.091	-0.224	0.158	0.267
ltem15ª	3.37	0.990	-0.010	0.071	0.345	0.080	0.171	0.139
ltem20ª	3.41	1.060	-0.084	0.002	0.079	0.359	0.054	0.133
ltem21	4.04	0.789	0.324	0.404	0.264	0.141	0.416	0.459
ltem23	3.73	0.857	0.378	0.018	0.036	0.332	0.460	0.092
ltem24ª	3.66	0.916	0.056	0.498	0.419	-0.036	0.178	0.542

**Table 3** Descriptive Statistics and Pattern Matrixes of both solutions

<sup>a</sup> items making negative statements about learning communication skills that were reversed before the analysis

Extraction Method: Principal Component Analysis

Rotation Method: Oblimin with Kaiser Normalization

results from this analysis demonstrate that in the examined population, the four-factor solution may be more suitable. As mentioned above, other researchers also previously described some poly-factorial solutions of the CSAS, including three-factorial [16], four-factorial [17] and five-factorial [18]. However, their decisions were mainly based on less recommended Kaiser criterion and analysis of the scree plot. In contrast, we decided to supplement the scree plot test with the highly recommended Horns' parallel analysis (PA) to assess the number of factors that should be retained.

Moreover, the four factors received in this study seem to reflect Polish conditions appropriately. On the one hand, two factors evaluate students' positive and negative attitudes towards communication training, representing their feelings on the learning process itself and how it is organized. On the other hand, Polish students seem to differentiate between their attitudes towards communication learning and two other factors, namely its perceived outcomes and their motivation towards it. This division may reflect the differences in the Polish medical education system described above. The lower emphasis on communication training than in some other countries might, due to the demanding nature of the studies and lack of time, reduce students' motivation compared to other courses, where they have to pass an exam, for instance. Simultaneously, it does not necessarily mean that they perceive communicating with patients as unimportant or do not see positive outcomes of its training. Finally, they may dislike particular training methods or the way classes are conducted, for example, expecting more experiential training methods instead of

#### Table 4 Four factors with corresponding items



5. Learning communication skills has helped or will help me respect patients

10. Learning communication skills has improved (or will improve) my ability to communicate with patients

14. Learning communication skills has helped or will help me respect my colleagues

16. Learning communication skills has helped or will help me recognise patients' rights regarding confidentiality and informed consent

Factor 2 - POSITIVE ATTITUDES TOWARDS CL ( $\alpha = 0.743$ )

4. Developing my communication skills is just as important as developing my knowledge of medicine

6.<sup>a</sup> I haven't got time to learn communication skills

7. Learning communication skills is interesting

12. Learning communication skills is fun

18. When applying for medicine, I thought it was a really good idea to learn communication skills

22.ª My ability to pass exams will get me through medical school rather than my ability to communicate

Factor 3 - NEGATIVE ATTITUDES TOWARDS CL ( $\alpha = 0.557$ )

11.<sup>a</sup> Communication skills teaching states the obvious and then complicates it

13.<sup>a</sup> Learning communication skills is too easy

17.ª Communication skills teaching would have a better image if it sounded more like a science subject

25. Learning communication skills is important because my ability to communicate is a lifelong skill

26.ª Communication skills learning should be left to psychology students, not medical students

Factor 4 - MOTIVATION ( $\alpha = 0.535$ )

1. In order to be a good doctor I must have good communication skills

3.<sup>a</sup> Nobody is going to fail their medical degree for having poor communication skills 19.<sup>a</sup> I don't need good communication skills to be a doctor

<sup>a</sup> items making negative statements about learning communication skills that should be reversed before statistical analysis

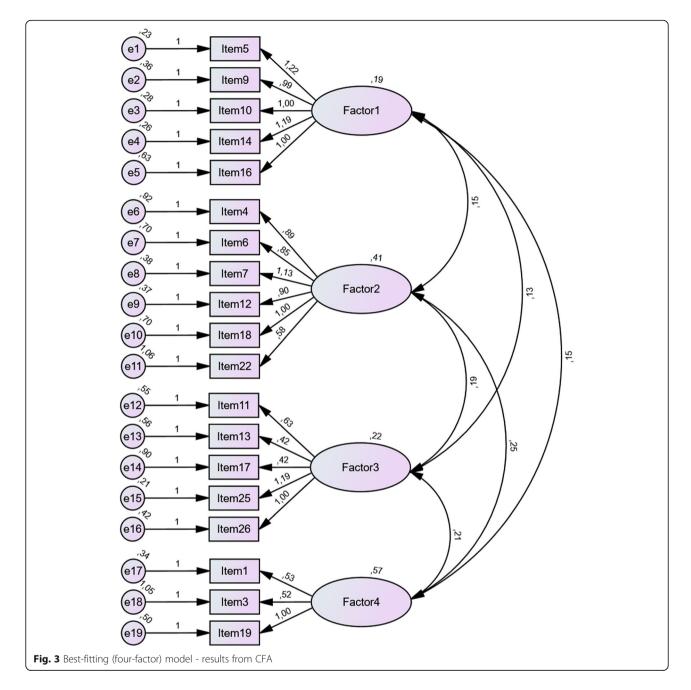
Items are presented in English based on the original CSAS: Rees C, Sheard C, Davies S. The development of a scale to measure medical students' attitudes towards communication skills learning: the Communication Skills Attitude Scale (CSAS). Medical Education. 2002; 36(2):141-7. John Wiley and Sons (© Blackwell Science Ltd)

lectures and seminars. All in all, given the shape of the Polish medical curriculum, their attitudes in respect to the aforementioned factors may vary. Some of the factors described in this study also seem to be more universal, appearing in different variants in other poly-factorial solutions (Table 1). For instance, the "Learning" factor appears in the Norwegian [16] and Iranian [17] CSAS, both representing students' attitudes towards communication learning itself. Similarly, our "Perceived outcomes" seem comparable with the "Respecting" factor in Norwegian CSAS [16] and "Facilitating interpersonal skills" in the Korean CSAS [18]. Meanwhile, counterparts of some other factors were not found in our study, for example those pertaining to students' negative attitudes towards the assessment of communication skills from the Korean solution [18] or excuses for lack of participation in communication training from the Iranian CSAS [17]. It may serve as yet another example of the specificity of Polish conditions. Given that the medical studies are regulated by the Ministry, realization of all imposed learning outcomes is obligatory for graduation. Consequently, an individual student cannot simply decide not to participate in a course that is marked as compulsory in the curriculum. Moreover, although students participating in the study will be the first year whose communication skills will be formally assessed during their studies, they might only be getting used to this change and as a result it was not reflected in a separate factor.

As a result, a four-factorial structure of the CSAS was imposed (Table 4). Seven items failed to successfully load on any factor (items 2, 8, 15, 20, 21, 23, 24) and were subsequently eliminated. As it can be observed in Table 1, other studies also report different numbers of items eliminated due to unsatisfactory or ambiguous factor loadings. Furthermore, it should be highlighted that in this study, as well as many others, the inclusion of individual items into their factors was made on some a priori grounds (usually high loadings on one factor and low or no ambiguous loadings on others). On the other hand, Rees et al. [11] decided to include all items based on theoretical assumptions. Moreover, at least some discrepancies between item loadings observed in different CSAS validation studies can also be attributed to the cultural and language differences as described above.

Table 1 shows that among various constructs, our results are most comparable with those of Anvik et al. [16] even though their model involves three factors and our four factors. Their biggest factor, "Learning," might be roughly regarded as a composite of both our factors associated with attitudes towards communication learning (Factors 2 and 3). Similarly, their factors "Importance" and "Respecting" are comparable with our "Motivation" and "Perceived outcomes," respectively. This supports their suggestion that the CSAS may be able to differentiate between two components of attitudes - affective and cognitive. The affective component in their study was represented by the factor "Learning," while in our study,

<sup>9.</sup> Learning communication skills has helped or will help facilitate my team-working skills



as described before, it is divided into two factors ("Positive Attitudes Towards CL" and "Negative Attitudes Towards CL"). In the case of the cognitive component, in their study, it was represented by the factor "Importance," whereas in the present study, it is named "Motivation." As Anvik et al. [16] rightly noted, "this is important because affective attitudes are easily influenced by experience while cognitive attitudes are more basic and stable. Negative affective attitudes towards learning communication skills may signal that students perceive the way skills are taught negatively, but does not necessarily mean negative attitudes towards the benefit of using such skills when seeing patients." In fact, results of this study demonstrate that Factors 3 and 4 seem to correlate weaker with each other and remaining factors. Furthermore, in this aspect the aforementioned Ajzen's Theory of Planned Behavior [10] should be consulted. It assumes that one's intentions directly influence their behavior and are determined by attitudes, subjective norms and perceived behavioral control. Attitudes denote an extent to which given behavior is perceived as favorable or unfavorable as well as beliefs in its expected outcomes, and this variable seems to be covered satisfactorily by the CSAS. However, other two components

	Better fit model	Four-factor CSAS	Two-factor CSAS	Original CSAS (with data from this study)
CMIN/DF	lower values	2.738	4.041	3.329
GFI	closer to 1.000	0.898	0.860	0.818
AGFI	closer to 1.000	0.867	0.821	0.786
NFI	closer to 1.000	0.789	0.747	0.650
IFI	closer to 1.000	0.855	0.797	0.727
TLI	closer to 1.000	0.828	0.766	0.699
CFI	closer to 1.000	0.853	0.795	0.724
RMSEA	lower values	0.067	0.089	0.077
AIC	lower values	487.764	615.543	1097.898
BIC	lower values	662.161	762.195	1307.967

Table 5 Comparison of fit indexes of three CSAS models

CMIN/DF The minimum discrepancy divided by its degrees of freedom

GFI The goodness of fit index

AGFI The adjusted goodness of fit index

NFI The normed fit index

IFI The incremental fit index

TLI The Tucker-Lewis Index

*CEI* The comparative fit index

RMSEA The root mean square error of approximation

AIC The Akaike Information Criterion

BIC The Bayesian Information Criterion

remain practically unexplored. Briefly, subjective norms reflect personally perceived social pressure to perform or cease to perform the behavior and perceived behavioral control indicates one's ease or difficulty to perform given behavior, including past experiences and predicted obstacles. It may be therefore beneficial to additionally develop a measurement tool covering all three aforementioned variables.

Given the theoretical basis provided by Rees et al. [11] and research protocols of other authors, we also decided to recreate the two-factorial structure of the CSAS. Noteworthy, to the best knowledge of authors, this is the first study to report a direct comparison of a poly-factorial CSAS model with models based on theoretical assumptions (two factors). Results of the confirmatory factor analysis (CFA) indicated a better fit of the four-factor model in comparison with both two-factor models, including the original subscales presented by Rees et al. [11]. This study is among the few papers on the CSAS validation to perform CFA [14, 17], so chances for comparison of results are

limited. It should be also mentioned that it was conducted with a small sample size, smaller than in aforementioned studies, which may have affected the results and we recommend caution in the interpretation. Busch et al. [14] received an assumable model after improving the model fit with modification indexes, something that we decided to avoid and present our data unchanged. Another confirmation of the proposed CSAS in CFA comes from a recent study examining the four-factor model [17].

Results of the test-retest reliability analysis indicate good stability of the Polish CSAS among medical students. Weighted kappa coefficients indicating substantial or moderate levels of agreement were detected in most items (22; 84.62%), suggesting satisfactory and comparable results with those of Rees et al. [11]. The test-retest analysis of individual subscales also yielded acceptable results with intraclass correlation coefficients (ICC) ranging from 0.801 (Factor 4 - Motivation) to 0.876 (Factor 1 - Perceived outcomes). Due to differences in factorial structure, it is difficult to

Table 6 Correlations between proposed factors and total CSAS score

Total CSAS	Factor 1	Factor 2	Factor 3	Factor 4
1.000	0.700 <sup>a</sup>	0.812 <sup>a</sup>	0.603 <sup>a</sup>	0.564 <sup>a</sup>
0.700 <sup>a</sup>	1.000	0.416 <sup>a</sup>	0.328 <sup>a</sup>	0.311ª
0.812 <sup>a</sup>	0.416 <sup>a</sup>	1.000	0.356 <sup>a</sup>	0.372 <sup>a</sup>
0.603ª	0.328 <sup>a</sup>	0.356 <sup>a</sup>	1.000	0.201 <sup>a</sup>
0.564ª	0.311ª	0.372 <sup>a</sup>	0.201 <sup>a</sup>	1.000
	1.000 0.700 <sup>a</sup> 0.812 <sup>a</sup> 0.603 <sup>a</sup>	1.000         0.700 <sup>a</sup> 0.700 <sup>a</sup> 1.000           0.812 <sup>a</sup> 0.416 <sup>a</sup> 0.603 <sup>a</sup> 0.328 <sup>a</sup>	1.000         0.700 <sup>a</sup> 0.812 <sup>a</sup> 0.700 <sup>a</sup> 1.000         0.416 <sup>a</sup> 0.812 <sup>a</sup> 0.416 <sup>a</sup> 1.000           0.603 <sup>a</sup> 0.328 <sup>a</sup> 0.356 <sup>a</sup>	1.000         0.700 <sup>a</sup> 0.812 <sup>a</sup> 0.603 <sup>a</sup> 0.700 <sup>a</sup> 1.000         0.416 <sup>a</sup> 0.328 <sup>a</sup> 0.812 <sup>a</sup> 0.416 <sup>a</sup> 1.000         0.356 <sup>a</sup> 0.603 <sup>a</sup> 0.328 <sup>a</sup> 0.356 <sup>a</sup> 1.000

<sup>a</sup> Correlation is significant at the 0.01 level (2-tailed)

	Levels of	THIS STUDY		Original CSAS <sup>a</sup>		
	agreement <sup>a</sup>	Frequency	ltem number	Frequency	ltem number	
0.61–0.80	Substantial	6 (23.08%)	4, 11, 14, 19, 22, 26	1 (3.85%)	18	
0.41-0.60	Moderate	16 (61.54%)	1, 5, 6, 7, 8, 9, 12, 15, 16, 17, 18, 20, 21, 23, 24, 25	17 (65.38%)	2, 3, 4, 5, 7, 8, 9, 10, 11, 12, 14, 17, 19, 20, 21, 22, 24	
0.21-0.40	Fair	3 (11.54%)	2, 3, 10	7 (26.92%)	6, 13, 15, 16, 23, 25, 26	
0.00-0.20	Slight	1 (3.85%)	13	1 (3.85%)	1	

Table 7 Test-retest reliability results of individual items

<sup>a</sup> as reported by Rees et al. [11]

compare them. In the case of Rees et al. [11], the ICC values were equal to 0.646 (PAS) and 0.771 (NAS) and in one known test-retest reliability analysis for a four-factorial model of the CSAS ICC values ranged from 0.67 to 0.87 [17], which seems quite comparable with our results. However, in their case, only 20 students filled the retest questionnaire. For comparison, the original CSAS validation retest procedure was performed on 39 students [11], and in our case, it involved 71 students. It should be noted that the test-retest interval in this study was longer than the usual two-week interval in the majority of papers published so far. This is important given that if this interval is too short, students may simply remember their previous answers, and if it is too long, students' attitudes may change in the meantime [25].

## Limitations

We acknowledge limitations of the study. Firstly, although presented results indicate good overall internal consistency of the CSAS scale ( $\alpha = 0.853$ ) and two subscales ( $\alpha = 0.758$  and 0.743), the Cronbach's alpha values of the remaining two subscales ( $\alpha =$ 0.557 and 0.535) are lower than the acceptable value. Still, as presented in Table 1, our results seem to be comparable with those of other authors, especially in the CSAS models with more than two factors. Moreover, as we mentioned above, it was recognized that Cronbach's alpha value is dependent on the number of items in a subscale [23]. Generally, scales with fewer items give lower Cronbach's alpha coefficients, which may explain the results of this paper and others. Furthermore, across many studies, the NAS subscale and its counterparts present lower internal consistency than the PAS subscale, which is also replicated in our results. A second limitation of the study is the small sample of students for the testretest reliability. Although the sample of 71 students can still be considered as "good" [24], a considerable drop is noticeable in comparison with the sample of students who completed the first questionnaire. Students were reminded twice about completing the second questionnaire. Given the anonymous and voluntary character of the study, we did not inquire in detail why the remaining students did not return the second copy. However, some students reported losing it and the rest probably did not find the time or did not want to. Thirdly, the study was conducted on students of only one medical school and involved only 1 year. The reason for that was to ensure that no communication-specific content was conveyed in between the period of test-retest procedure that might have influenced students' attitudes. As a result, we see the need for further studies involving different medical schools and study years. Finally, the number of female respondents was higher than males. However, this is consistent with the general population of the first year medical students of our University equal to 274 (62.27%) females and 166 (37.73%) males.

# Conclusions

To conclude, this study provided some more evidence for the validity and reliability of the CSAS and demonstrated a validated version of the CSAS for Polish medical students. Despite the popularity and theoretical basis, the division of the CSAS into two factors may not always be the most appropriate solution. As previously suspected, attitudes of medical students towards communication skills may transgress simple categorization into positive and negative. Different components of their attitudes should be considered. There may be a difference between students' attitudes towards learning communication skills and their opinions on its potential outcomes, difficulties, or perceived expectations of society. The CSAS seems appropriate to differentiate also between affective and cognitive components of students' attitudes. Given that according to Ajzen's Theory of Planned Behavior, an intention to perform a behavior is conditioned not only on attitudes but also on subjective norms and perceived behavioral control, to assess the situation fully, there may be a need to design a measurement tool covering all aforementioned variables.

## Abbreviations

CSAS: Communication skills attitude scale; PAS: Positive attitudes scale; NAS: Negative attitudes scale; PA: Horns' parallel analysis; CFA: Confirmatory factor analysis; CMIN/DF: The minimum discrepancy divided by its degrees of freedom; GFI: The goodness of fit index; AGFI: The adjusted goodness of fit index; NFI: The normed fit index; IFI: The incremental fit index; TLI: The tucker-lewis index; CFI: The comparative fit index; RMSEA: The root mean square error of approximation; AIC: The akaike information criterion; BIC: The bayesian information criterion; ICC: Intraclass correlation coefficient; CL: Communication learning

## Supplementary Information

The online version contains supplementary material available at https://doi. org/10.1186/s12909-021-02626-7.

Additional file 1:. Polish and the original English version of the CSAS scale. Translated and adapted version of the CSAS questionnaire in Polish. The Polish version of the CSAS, which was developed for the purpose of this study, was also supplemented with the original English version as presented by Rees et al. [11].

#### Acknowledgments

We would like to thank Professor Charlotte Rees for granting permission to translate, adapt, and validate the CSAS questionnaire among Polish medical students. We would also like to thank all the students who kindly agreed to take part in the study.

#### Authors' contributions

PP, MCK, PMS and RM contributed to the study design and conception; PP, ŁZT, MP and JJ contributed to the translation and adaptation process of the instrument; PP and MP contributed to the data collection; PP, MCK, PMS and RM contributed to the analysis and interpretation of the data; PP wrote the initial draft of the article with revision by MCK, PMS, ŁZT, MP, JJ and RM; All authors have critically reviewed the manuscript and approved its last version for publication.

#### Funding

No funding was received for this research.

### Availability of data and materials

The datasets used and/or analyzed during the current study are available from the corresponding author on reasonable request.

## Declarations

## Ethics approval and consent to participate

The need for approval was waived by the Bioethical Committee of the Poznan University of Medical Sciences, in accordance with the Polish legislation (Case number: KB nr 946/19). By returning the questionnaires to the researchers, all participants gave informed implied consent to participate in the study.

#### Consent for publication

Not applicable.

#### Competing interests

The authors declare that they have no competing interests.

#### Author details

<sup>1</sup>Chair and Department of Medical Education, Poznan University of Medical Sciences, 7 Rokietnicka St, 60-806 Poznan, Poland. <sup>2</sup>Department of Pediatric Oncology, Hematology and Transplantology, Poznan University of Medical Sciences, Poznan, Poland. <sup>3</sup>Students' Scientific Club of Medical Education, Chair and Department of Medical Education, Poznan University of Medical Sciences, Poznan, Poland.

#### References

- Shirazi M, Labaf A, Monjazebi F, Jalili M, Mirzazadeh M, Ponzer S, et al. Assessing medical students' communication skills by the use of standardized patients: emphasizing standardized patients' quality assurance. Acad Psychiatry. 2014;38(3):354–60. https://doi.org/10.1007/s40596-014-0066-2.
- Baig LA, Violato C, Crutcher RA. Assessing clinical communication skills in physicians: are the skills context specific or generalizable. BMC Med Educ. 2009;9:1–7.
- Löffler-Stastka H, Seitz T, Billeth S, Pastner B, Preusche I, Seidman C. Significance of gender in the attitude towards doctor-patient communication in medical students and physicians. Wien Klin Wochenschr. 2016;128(17-18):663–8. https://doi.org/10.1007/s00508-016-1054-1.
- Braverman G, Bereknyei Merrell S, Bruce JS, Makoul G, Schillinger E. Finding the words: medical students' reflections on communication challenges in clinic. Fam Med 2016;48:775–783. http://spcare.bmj.com/lookup/doi/https:// doi.org/10.1136/bmjspcare-2015-001026.196, Suppl 3.
- Alotaibi FS, Alsaeedi A. Attitudes of medical students toward communication skills learning in Western Saudi Arabia. Saudi Med J. 2016; 37(7):791–5. https://doi.org/10.15537/smj.2016.7.14331.
- Cömert M, Zill JM, Christalle E, Dirmaier J, Härter M, Scholl I. Assessing communication skills of medical students in objective structured clinical examinations (OSCE) - a systematic review of rating scales. PLoS One. 2016; 11(3):1–15. https://doi.org/10.1371/journal.pone.0152717.
- Taylor S, Bobba S, Roome S, Ahmadzai M, Tran D, Vickers D, et al. Simulated patient and role play methodologies for communication skills training in an undergraduate medical program: randomized, crossover trial. Educ Heal Chang Learn Pract. 2018;31:10–6.
- Knowles MS. The modern practice of adult education: from pedagogy to andragogy. Chicago: IL: Association Press; 1980.
- Knowles MS. Andragogy in action: applying modern principles of adult learning. San Francisco: Jossev-Bass Publishers; 1984.
- Ajzen I. The theory of planned behavior. Orgnizational Behav Hum Decis Process. 1991;50(2):179–211. https://doi.org/10.1016/0749-5978(91) 90020-T.
- Rees C, Sheard C, Davies S. The development of a scale to measure medical students' attitudes towards communication skills learning: the communication skills attitude scale (CSAS). Med Educ. 2002;36(2):141–7. https://doi.org/10.4103/1357-6283.188755.
- Harlak H, Dereboy Ç, Gemalmaz A. Validation of a Turkish tranlation of the communication skills attitude scale with Turkish medical students. Educ Heal Chang Learn Pract. 2008;21:55. https://www.educationforhealth.net/a rticle.asp?issn=1357-6283;year=2008;volume=21;issue=1;spage=55;epage= 55;aulast=Harlak.
- Molinuevo B, Torrubia R. Validation of the catalan version of the communication skills attitude scale (CSAS) in a cohort of south european medical and nursing students. Educ Heal Chang Learn Pract. 2011;24:1–13.
- Busch AK, Rockenbauch K, Schmutzer G, Brähler E. Do medical students like communication? Validation of the German csas (communication skills attitude scale). GMS Z Med Ausbild. 2015;32:1–21.
- Baharudin N, Mohamed Yassin MS, Badlishah Sham SF, Mohd Yusof ZY, Ramli AS. Validation of the communication skills attitude scale (CSAS) questionnaire in a cohort of Malaysian medical students. J Clin Heal Sci. 2017;2(2):46. https://doi.org/10.24191/jchs.v2i2.5886.
- Anvik T, Gude T, Grimstad H, Baerheim A, Fasmer OB, Hjortdahl P, et al. Assessing medical students' attitudes towards learning communication skills which components of attitudes do we measure? BMC Med Educ. 2007;7:1–7.
- Yakhforoshha A, Shirazi M, Yousefzadeh N, Ghanbarnejad A, Cheraghi M, Mojtahedzadeh R, et al. Psychometric properties of the communication skills attitude scale (CSAS) measure in a sample of Iranian medical students. J Adv Med Educ Prof. 2018;6(1):14–21. http://www.ncbi.nlm.nih.gov/ pubmed/29344525%0Ahttp://www.pubmedcentral.nih.gov/articlerender. fcgi?artid=PMC5757152.
- Ahn S, Yi YH, Ahn DS. Developing a Korean communication skills attitude scale: comparing attitudes between Korea and the west. Med Educ. 2009;43(3): 246–53. https://doi.org/10.1111/j.1365-2923.2008.03271.x.
- Courtney MGR. Determining the number of factors to retain in EFA: using the SPSS R-menu v2.0 to make more judicious estimations. Pract assessment. Res Eval. 2013;18:1–14.

- O'Connor BP. SPSS and SAS programs for determining the number of components using parallel analysis and Velicer's MAP test. Behav Res Methods Instrum Comput. 2000;32(3):396–402. https://doi.org/10.3758/BF03200807.
- Yong AG, Pearce S. A beginner's guide to factor analysis: focusing on exploratory factor analysis. Tutor Quant Methods Psychol. 2013;9:79–94. https://doi.org/10.20982/tqmp.09.2.p079.
- Cangussu Silva A, Ezequiel ODS, Damiano RF, Granero Lucchetti AL, DiLalla LF, Dorsey JK, et al. Translation, transcultural adaptation, and validation of the empathy, spirituality, and wellness in medicine scale to the Brazilian Portuguese language. Teach Learn Med. 2018;30(4):404–14. https://doi.org/1 0.1080/10401334.2018.1445532.
- Voss KE, Stem DE, Fotopoulos S. A comment on the relationship between coefficient alpha and scale characteristics. Mark Lett. 2000;11(2):177–91. https://doi.org/10.1023/A:1008146924781.
- Terwee CB, Mokkink LB, Knol DL, Ostelo RWJG, Bouter LM, De Vet HCW. Rating the methodological quality in systematic reviews of studies on measurement properties: a scoring system for the COSMIN checklist. Qual Life Res. 2012;21(4): 651–7. https://doi.org/10.1007/s11136-011-9960-1.
- Polit DF. Getting serious about test-retest reliability: a critique of retest research and some recommendations. Qual Life Res. 2014;23(6):1713–20. https://doi.org/10.1007/s11136-014-0632-9.

## **Publisher's Note**

Springer Nature remains neutral with regard to jurisdictional claims in published maps and institutional affiliations.

#### Ready to submit your research? Choose BMC and benefit from:

- fast, convenient online submission
- thorough peer review by experienced researchers in your field
- rapid publication on acceptance
- support for research data, including large and complex data types
- gold Open Access which fosters wider collaboration and increased citations
- maximum visibility for your research: over 100M website views per year

#### At BMC, research is always in progress.

Learn more biomedcentral.com/submissions

